



## **Saturn LED Flood Light**



#### Features:

- Adjustable 270° angle
- The color is novel and high value
- · Small volume, save shipping cost
- 5 minutes installation, save labor cost
- High brightness chip to improve light effciency
- · Low power consumptions, 50000 hours life

#### **Materials:**

- · Body: Aluminum
- · Cover: Tempered Glass

## **Options:**

- 1-10V
- DALI

#### **Colors:**



#### Accessory:



Bracket



















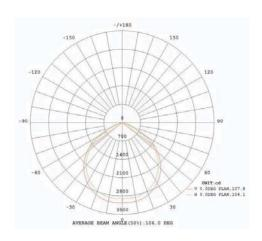




Item Code	Description							
	Power w	Voltage vac	Frequency hz	Lumen Flux Im	Color Temp k	CRI ra	Operating c°	Warranty yrs
FR-E50W FR-E100W	50 100	85-265 85-265	50/60 50/60	5500±5% 11000±5%	ww nw cw	80 80	-40 ~ +50 -40 ~ +50	2
FR-E150W FR-E200W	150 200	85-265 85-265	50/60 50/60	16500±5% 22000±5%	ww nw cw ww nw cw	80 80	-40 ~ +50 -40 ~ +50	2 2 2

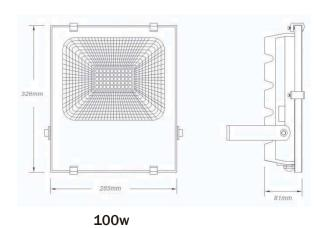
# **Saturn LED Flood Light**

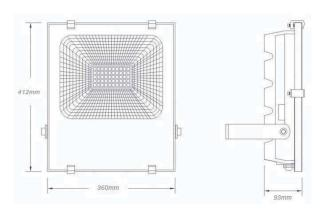
## Light distributions:



**120**°

### Dimensions (unit mm)





200w

#### Lamp illumination:

